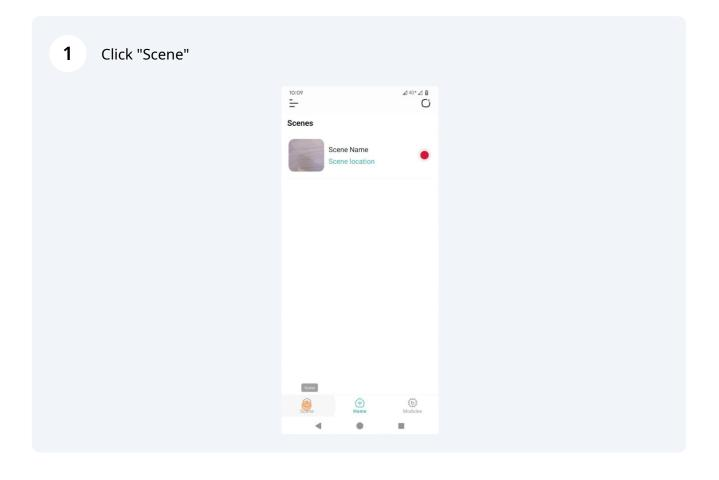
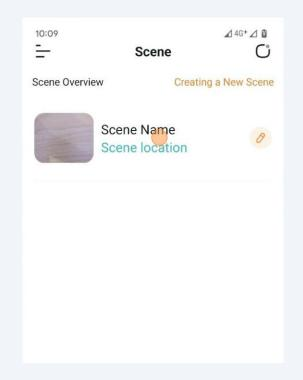
Adding a device to a scene

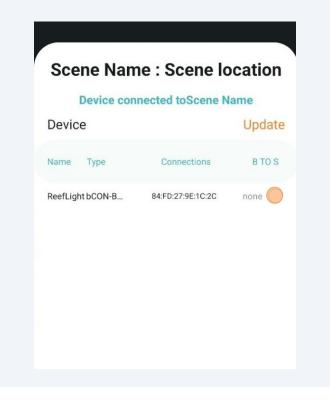




2 Select the scene you want to add a device to



Select the device you want to add



4 Click "Confirm"

Device connected toScene Name
Device Upda
Name Type Connections B TO :
ReefLight bCON-B 84:FD:27:9E:1C:2C none
Confirm Save and Exit Add a devic

5 Click "Save and Exit	11			
	bCON-BT-5CH478	P1	•	
	Name Type	Connections	B TO S	
	ReefLi bCON 8	4:FD:27:9E:1C:2C	Scene Name	
	Confirm	Save and Exit	Add a device	
	4	٠		

3